

High Frequency Microwave Amplifier

Frequency Range: 2-8 GHz



Features

- High Frequency and Broad Bandwidth: 2-8 GHz
- Low Noise Figure: 1.8 dB Typical
- Laser Welded Housing for Ultimate Environmental Protection
- Internal Voltage Regulator
- RoHS Compliant Option: Model BXHF1059LF **RoHS**



Model BXHF1059 is a high frequency amplifier covering 2-8 GHz. This design utilizes a laser sealed housing for superior environmental protection. This standard design may also be ordered in a screened MIL-STD-883 version (Model #SXHF1059.) All specification ratings are based on measurements in a 50 Ω (ohm) system with a DC supply voltage tolerance of +/- 2%.

Technical Specifications

Parameter	Unit	Typical	Min/Max
Frequency Range	GHz	2-8	2-8
Gain	dB	32	31
Noise Figure	dB	1.8	2.5
Output Power @ 1 dB Compression	dBm	17	15
Output 3 rd Order Intercept	dBm	23	-
Output 2 nd Order Intercept	dBm	30	-
Reverse Isolation	dB	50	-
Input VSWR		1.5:1	2.0:1
Output VSWR		1.2:1	2.0:1
Supply Voltage	volts	+12	+12
Supply Current	mA	135	150

Maximum Ratings

Maximum (No Damage) Ratings		
Storage Temperature	-55°C to +85°C	
Operating Temperature	-40°C to +85°C	
DC Voltage @ 25°C	+15 volts	
Input Drive @ 25°C (CW)	+13 dBm	

^{*} Typical values are measured at 25°C, but not guaranteed.

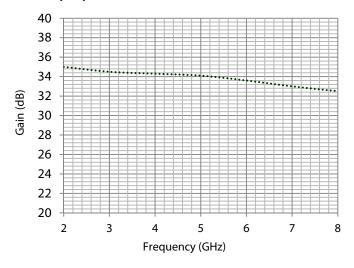
Mechanical & Electrical

Parameter	Specification
Specification Temperatures (Min/Max)	-20°C to +70°C
Housing Size	1.500" L x 1.060" W x 0.300" H
Housing Drawing	HF2 Package
RF Connectors	SMA Female Replaceable Connectors

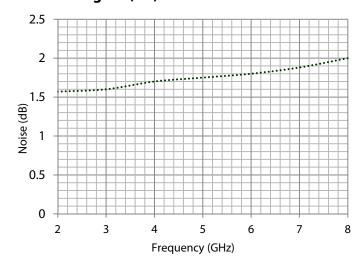
Rev Date: 9/10/2014 Page # 1

Typical Performance Graphs

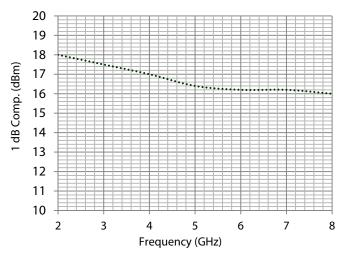
Gain (dB)



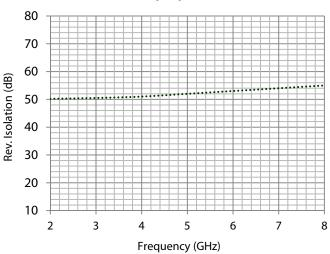
Noise Figure (dB)



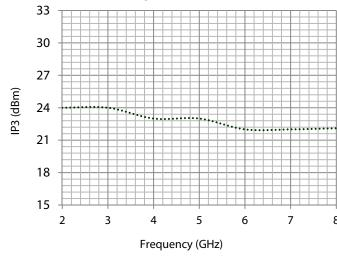
1 dB Compression (dBm)



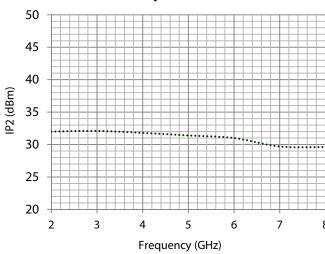
Reverse Isolation (dB)



3rd Order Intercept (dBm)

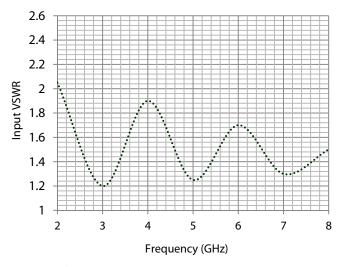


2nd Order Intercept (dBm)

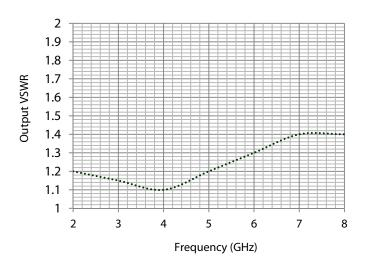


Typical Performance Graphs

Input VSWR



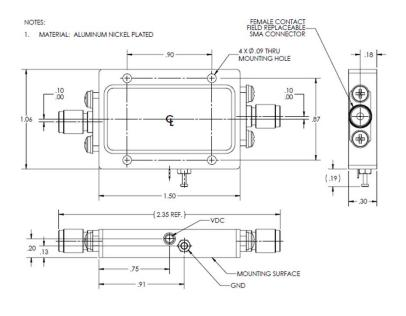
Output VSWR

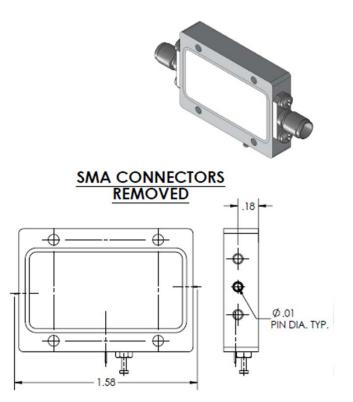


Instructions

Grounding Instructions	Care should be taken to effectively ground each unit.	
Revisions	API reserves the right to make revisions to both product and/or the information contained within their datasheets without advanced notice.	
Min./Max. Values	Specifications are guaranteed when tested in a 50 Ω (ohm) system.	
Typical performance graphs and values are measured at 25°C, but not guaranteed.		

Outline Drawing





Rev Date: 9/10/2014 Page # 3