Fixed Coaxial Attenuators

Model 81 High Power, N Connectors Conduction/Convection Cooled



Features

- // Quality connectors with special high temperature support beads.
- // Designed to meet environmental requirements of MIL-DTL-3933.

Specifications

NOMINAL IMPEDANCE:	50 Ω
FREQUENCY RANGE:	dc to 10.0 GHz

MAXIMUM DEVIATION OVER FREQUENCY (dB):

	1	• •
NOM ATTN (dB)	Deviation	
	dc - 7.0 GHz	7.0 - 10.0 GHz
10, 20, 30, 40	<u>+</u> 3.0	+5 / -0 dB

MAXIMUM SWR:	
Frequency (GHz)	SWR
dc - 9.0	1.50
9.0 - 10.0	1.90

POWER RATING: 500 watts **average (unidirectional)** to 25°C ambient temperature, derated linearly to 50 watts @ 125°C. 5 kilowatt **peak** (5 μ sec pulse width; 5% duty cycle). Maximum power into output is 20 Watts **average**.

TEMPERATURE COEFFICIENT: <0.0004 dB/dB/°C

TEMPERATURE RANGE: -55°C to +125°C

TEST DATA: Swept data plots of attenuation and SWR from 50 MHz to 10 GHz.

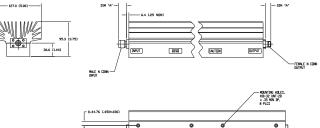


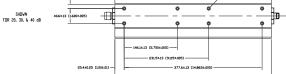
<u>Options</u>	Type/Description
3	Type N, Female
4	Type N, Male

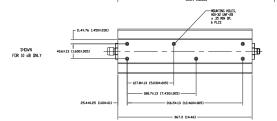
CONSTRUCTION: Black, finned aluminum body, stainless steel or connectors with gold plated beryllium copper contacts.

WEIGHT: 10 dB: 5.3 kg (11 lbs, 11 oz) maximum 20, 30, 40 dB: 6.24 Kg (13 lbs, 12 oz)maximum

PHYSICAL DIMENSIONS:







Connector Type	DIM A
N female	15.0 (0.59)
N male	22.9 (0.90)

NOTE: All dimensions are given in mm (inches) and are maximum, unless otherwise specified.

MODEL NUMBER DESCRIPTION:



Attenuation

Value



Connector Options - 1st Digit is input side - 2nd digit is output side.

5305 Spectrum Drive, Frederick, MD 21703-7362 • TEL: 301-846-9222, 800-638-2048 • Fax: 301-846-9116 web: www.weinschel.apitech.com • email: weinschel-sales@apitech.com Revision Date: 08/02/2016