### **Terminations & Loads**



# Model 1459 Precision, SMK Connectors

## dc to 40.0 GHz 2 Watts





#### **Features**

- // High Performance Precision Lab Grade
- Subminiature Size and Lightweight All models weigh 6 grams with male connector
- // Low SWR Design Option
- // Rugged Construction

#### **Specifications**

NOMINAL IMPEDANCE: 50  $\Omega$ 

FREQUENCY RANGE: dc to 40.0 GHz

**POWER RATING:** 2.0 watt **average** @ 25°C ambient temperature, derated linearly to 0.2 watts @ 100°C. 500 watts **peak** maximum (5  $\mu$ sec pulse width; 0.2% duty cycle).

MAXIMUM SWR:			
Frequency Range (GHz)	F1459 M1459	F1459A	M1459A
dc - 18 18 - 40	1.15 1.25	1.10 1.18	1.10 1.15

TEMPERATURE RANGE: -50°C to +100°C

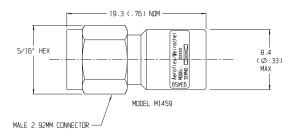
TEST DATA: Swept data plots of SWR from 50 MHz to

40 GHz is available at additional cost.

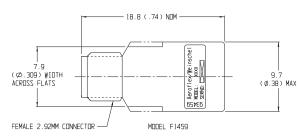
**CONNECTOR:** SMK (2.92mm) connector compatible with SMA, 3.5mm and SMK connector. Choice of male or female connector. When ordering, prefix model number with M for male and F for female.

WEIGHT: 6.0 g (0.17 oz) maximum

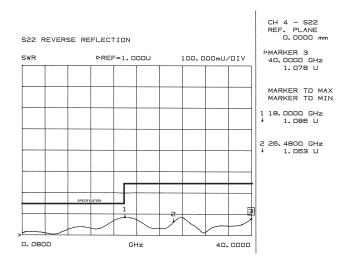
#### PHYSICAL DIMENSIONS: Model M1459/M1459A:



#### Model F1459/F1459A:



NOTE: All dimensions are given in mm (inches) and are maximum, unless otherwise specified.



Typical M1459 SWR Performance